


Message from the Chief



Firefighters have been protecting Aurora and Newmarket since the 1800's and while the uniforms, equipment and apparatus have changed, the level of dedication and determination to help the people of the community has not waivered. We strive to protect the people we serve and their property in the most operationally effective and cost efficient manner possible.





FIRE PREVENTION DIVISION

Today, Fire Protection Services are provided in alignment with the Office of the Fire Marshal's "Three Lines of Defence"

- Public Education & Fire Prevention
- Fire Safety Standards & Code Enforcement
- Emergency Response



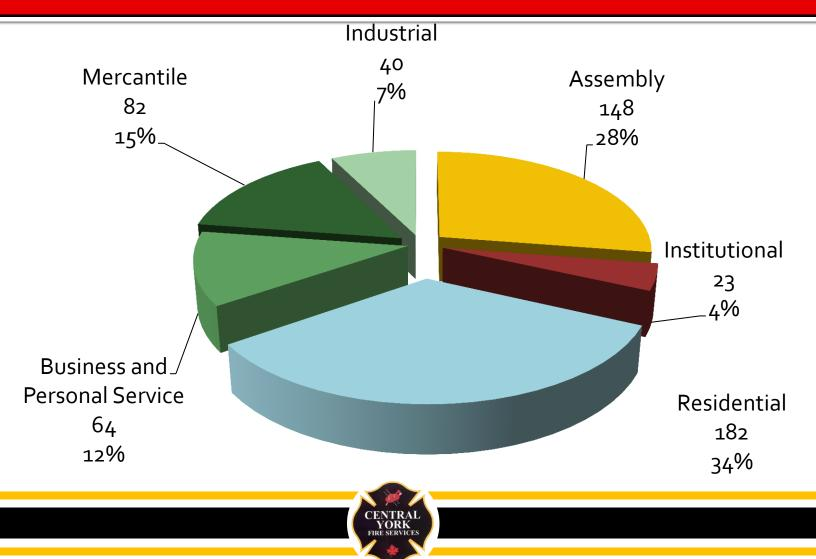
Vulnerable Occupancies

Nursing Homes and Retirement Homes

- 17 facilities in primary response area (including Southlake Hospital)
- Fire Prevention staff conduct annual inspections
- Evacuation drills part of the process
- Fire Code Changes all care facilities will require sprinkler protection under new legislation
- 14 facilities currently have sprinkler protection



Fire Code Inspections



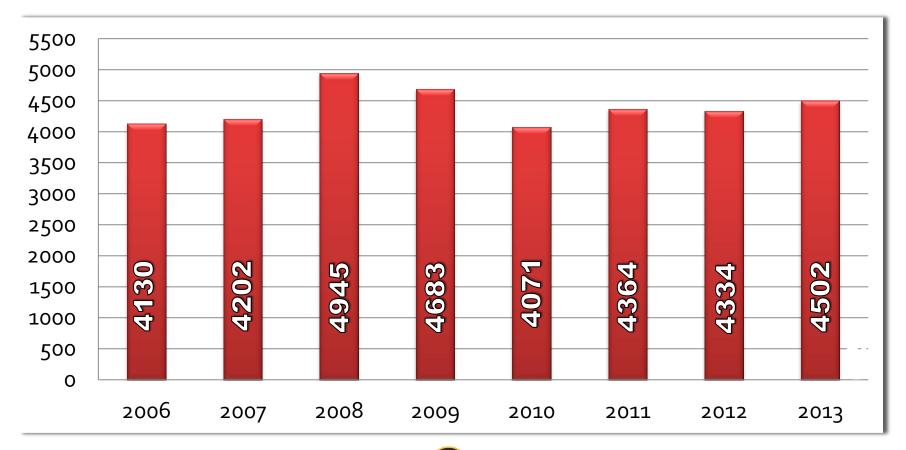


Average Training Hours per Firefighter



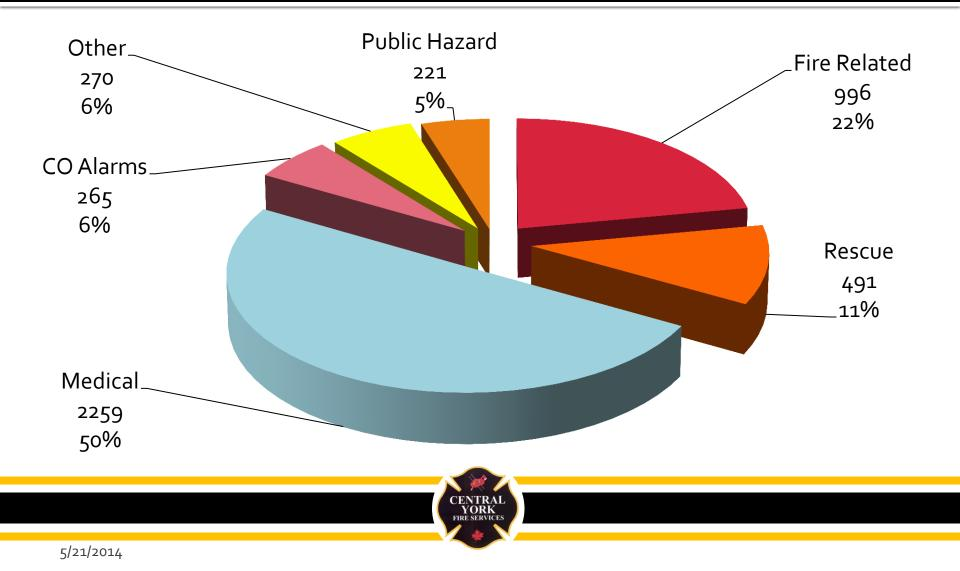


Emergency Response Data

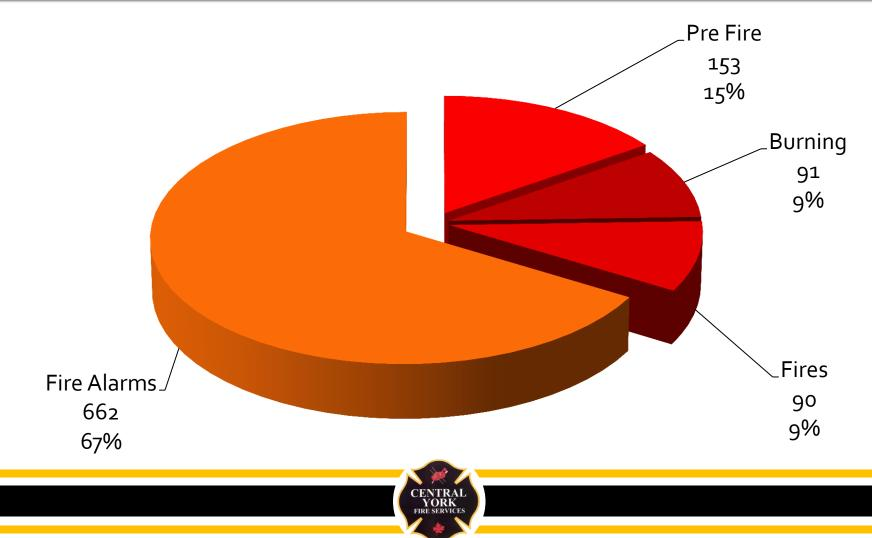




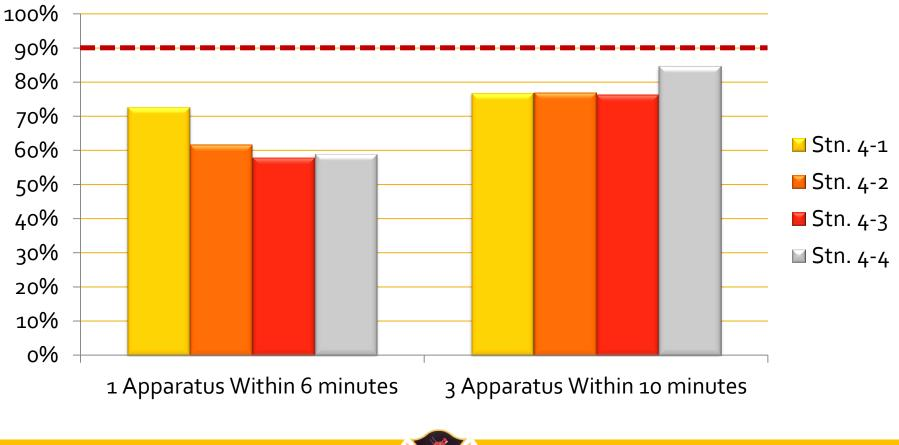
Emergency Response Types



Fire Related Response



Average Response Times



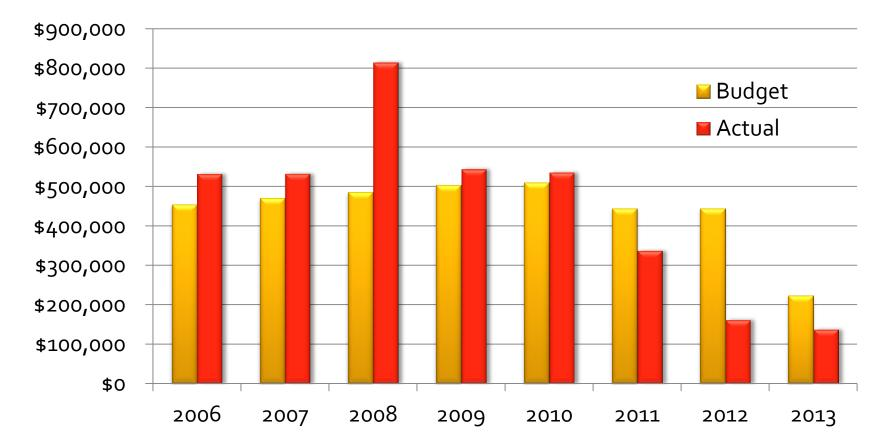
CENTRAL YORK FIRE SERVICES

Budget

2013	Operating Budget	Capital Budget
Total	20,439,794	2,224,132
Aurora 40.25%	8,227,017	895,213
Newmarket 59.75%	12,212,777	1,328,919



Overtime Analysis





Master Fire Plan

Current MFP updated in 2008 (2008 – 2017)

- Mid point MFP review undertaken in 2013
- Dillon Consulting currently analysing data
 - Assess Response time & Staffing levels
 - Analyse "critical fire ground tasks"
 - Community risk data evaluated against service level
 - OFMEM Integrated Risk Management (May 2014)
- Updated Master Fire Plan to be available July 2014



Troudly Trotecting Aurora and Newmarket



2013