Annual Report 2016



Proudly Protecting Aurora and Newmarket

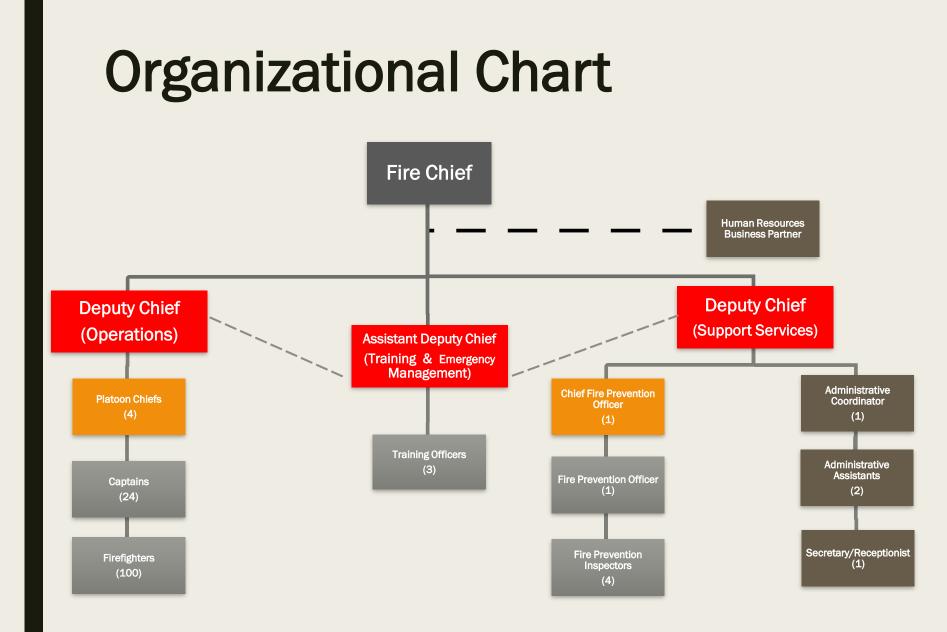
Message from the Chief

Central York Fire Services meets the emergency service needs of Aurora and Newmarket as a shared resource.

This resource sharing system works well due to the support of the JCC and the Councils of both Municipalities.

Central York Fire Services is the result of forward thinking and a collaborative effort to ensure the best possible fire prevention and protection services are provided for the citizens of both communities.

> Ian Laing CEMC, CMM III, CFO, DPA Proudly Protecting Aurora and Newmarket



Proudly Protecting Aurora and Newmarket

Fire Protection Services

Fire Protection Services are provided in accordance with the Ontario Office of the Fire Marshal and Emergency Management "Three Lines of Defence" and the Council approved Master Fire Plan Update

- Public Fire Safety & Fire Prevention Education
- Fire Safety Standards & Code Enforcement
- Emergency Response



Proudly Protecting Aurora and Newmarket

Stay Fire Smart Campaign

10,055 homes were visited in 2016

3,021 homes were visited by Smoke Alarm Students

36,159 homes have been visited since 2013

Approximately 44,000 residences in first response area

Proudly Protecting Aurora and Newmarket

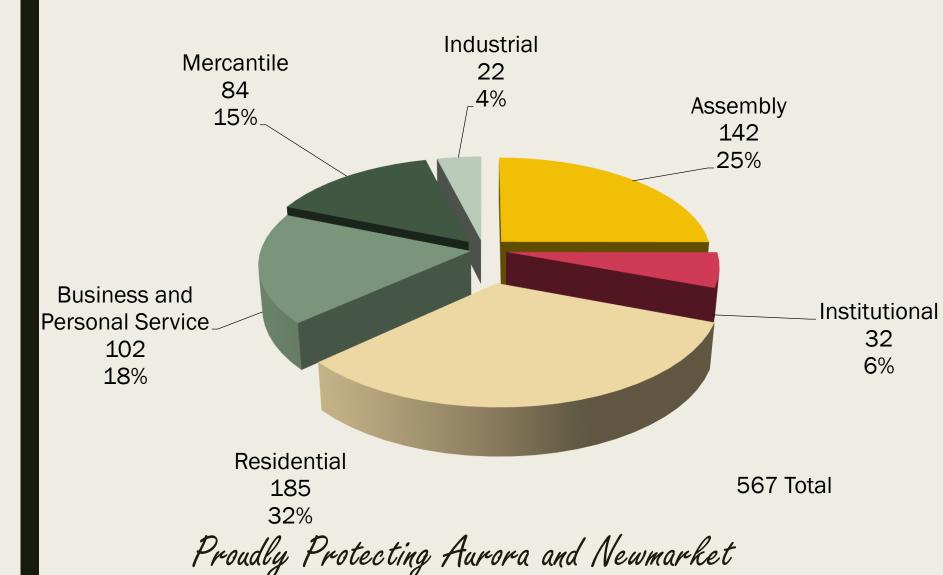
Vulnerable Occupancies

Nursing Homes and Retirement Homes/Care Occupancies

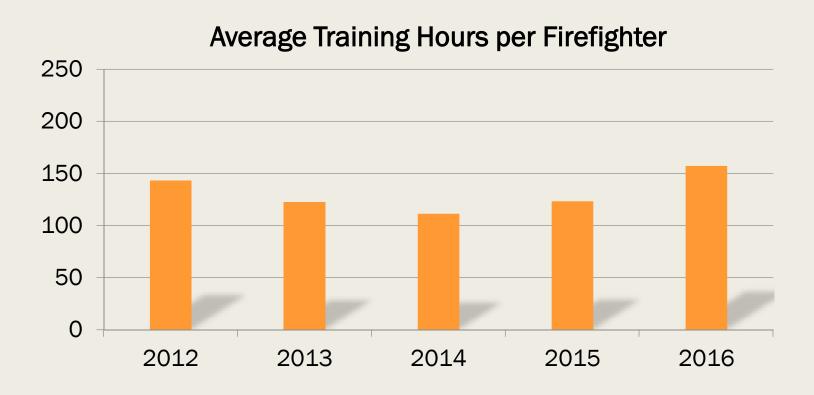
- 26 facilities identified in primary response area
- Fire Prevention staff conduct annual inspections
- Evacuation drills required during annual inspections
- Fire Code Changes all care facilities will require sprinkler protection under new legislation
- 19 facilities currently have sprinkler protection

Proudly Protecting Aurora and Newmarket

Fire Code and OBC Inspections

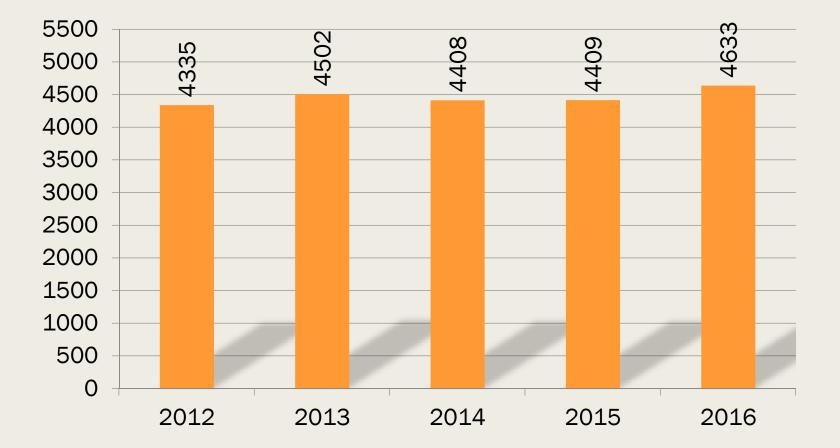


Staff Training Hours



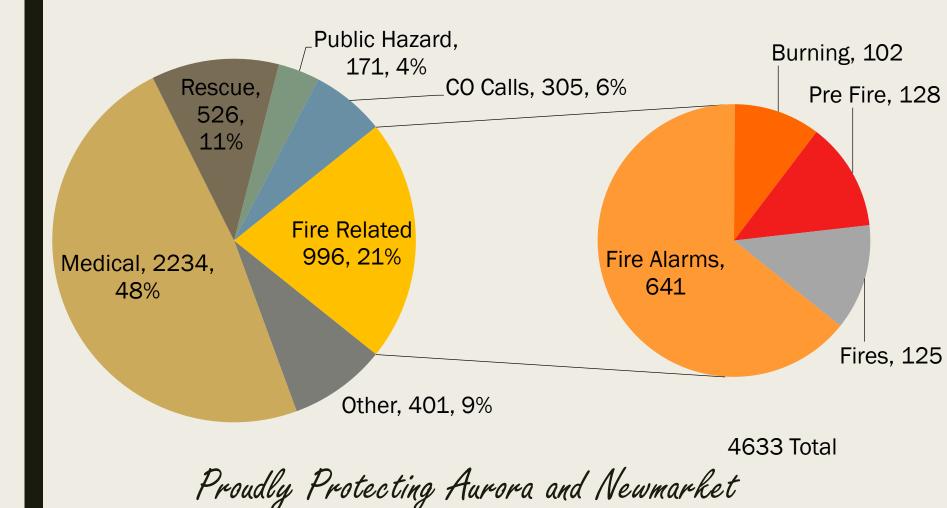
Proudly Protecting Aurora and Newmarket

Emergency Response Data

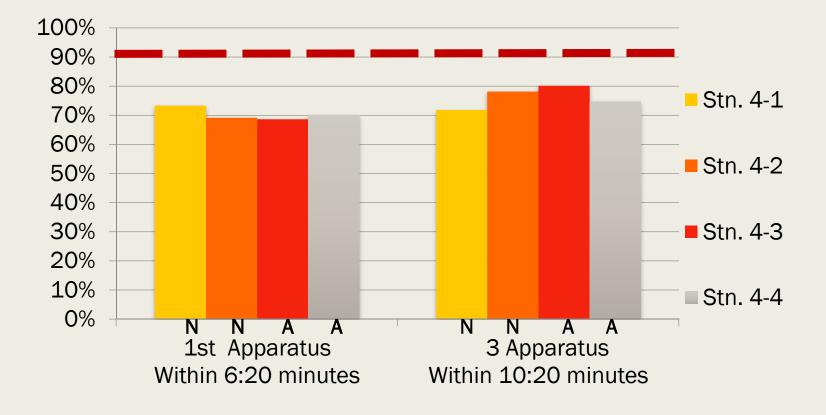


Proudly Protecting Aurora and Newmarket

Emergency Response Type



Response Times



Proudly Protecting Aurora and Newmarket

Budget

2016	OPERATING BUDGET	CAPITAL BUDGET	OPERATING SURPLUS
TOTAL	23,929,937	10,503,065	375,697
AURORA 40.2%	9,619,834	4,222,232	151,030
NEWMARKET 59.8%	14,310,102	6,280,832	224,668

Proudly Protecting Aurora and Newmarket

Continuing challenges

- Proposed changes to FPPA
 Fire Medic Program
- CYFS Level of Service
 - Staffing levels
 - Fleet replacement
- New Fire Station
 - Location Design Construction

Proudly Protecting Aurora and Newmarket

2016 Annual Report



Proudly Protecting Aurora and Newmarket